



ANSWER BOOKLET

Unit 1

Managing Money

Income and Expenses

Exercise 1 - Page 2

- **a** £510 **b** £290 **c** £350 **d** £510 1 **e** £513 **f** £776 g £553.70 **h** £1185.84 2 **a** £190 **b** £270 **c** £73 **d** £312 **e** £364.80 **f** £827.62 g £1138.69
- **3 a** £437.30 **b** £98.60 **c** £338.70
- **4 a** £517.80 **b** £116.40 **c** £401.40 **5 a** £1648.34 **b** £698.46 **c** £1501.34
- **6 a** £319.60 **b** £90.46 **c** £229.14

Exercise 2 – Page 4

- 1
 Safeco £6.15
 Asdabury £17
 Sainsco £19.29

 2
 £386.60
 3 £15.01
 4 £55.18
 5 £130.62
- **6** £51.35 **7** £14.84 **8** £52.38 **9** £39.60

Exercise 3 – Page 6

- **1** £65.30 **2 a** £9.10 **b** £10.90
- **2 a** £9.10 **b** £10.90 **3 a** 69.1kg **b** 5.1kg
- **4 a** £1200 **b** £1250 **5 a** 21 boxes **b** £173.25
- **6 a** 9 weeks **b** 6 weeks
- **7** 35
- **8** £4.10
- **9 a** £11.55 **b** £3.30

Non Calculator Percentages

Exercise 1 - Page 8

- a £42 1 **e** £1280
- **b** £250 **f** £27
- **c** £16 g £4.50
- **d** £4

- I £6.30
- **i** £36

r 2p

- **k** £69
- **h** £5.20 £30

- **m** £2.40 **q** £2.64
- **n** £102.40
- o £45.75
- **p** £1.55

- 66 birds 2
- 3 220
- 4 1350
- 5 73 days

Exercise 2 - Page 8

- **a** £1.60 1
 - **e** 4.3g
- **f** £13

b £213

- **c** £1.60 **g** £315
- **d** £6 **h** 5.2cm

- I £1.50
- **i** £3.60
- **k** £7200
- £440 **p** £1.55

- **m** £2.40 **q** £2.64
- **n** £102.40 **r** 2p
- **o** £45.75 **s** £500,000
- t £156

- **u** 42p
- **v** 525kg **z** £5.60
- **w** 45p
- **x** £45

- **v** £16.80 i f18 2
- ii f3
- iii £9

- 3 **i** £8
- iii £4

- 4 i f4
- ii £24
- iii £2
- iv £12 iv £6

- 5
- ii £12
- 10% + 5% or 10%, 5% and find $3 \times 5\%$.
- 6 **a** 89
- **b** 178
- 7 **a** 565.5
- **b** 188.5 **b** 840
- **c** 360
- **d** 240

- 8 **a** 960 9
 - **a** £8333.33 **b** £6250
- c £5000

Calculator Percentages

	_							
Exercise 1 – Page 9								
a £72	b £64.40	c £9	d £146.16					
e £3.96	f £65.17	g £35.34	h £341.04					
i £3403	j £16.92	k £19.24	I £83.72					
m £68.88	n £4.05	o £10.36	p £42.18					
q £579.60	r £302.40	s £375.10	t £2.40					
u £2.10	v £3.60	w £4.50	x £1.20					
Exercise 2 – Page 1	Exercise 2 – Page 10							
a £1.12	b £5.85	c £10.25	d £471.70					
d £64.60	e £13.20	f £2.30	g £149.60					
h £3.50	I £11.40	j £4.90	k £9.90					
I £5.50	m £0.85	n £5.40	o £57.54					
p £5.44	q £44.64	r £16.74	s £94.16					
t £0.81	u £10.50	v £22.75	w £0.30					
x £3.14	y £2.36	z £553.31						
Percentage Increase & Decrease								

Percentage Increase & Decrease

	Tercentage mercase & Decrease								
Exe	Exercise 1 – Non Calculator Questions – Page 10								
	1	£65	2	£90	3	£45	4	£280	
	5	£40.50	6	300ml	7	1920g	8	£480	
	9	£2952	10	90g					
Exe	rcis	se 2 – Page 1	0						
	1	84p	2	£1.80	3	£35.64	4	40800	
	5	9							
Exe	Exercise 3 – Calculator Questions - Page 11								
1	а	£297.50	b	£91	C	£595	d	£19.25	
	е	£11.85	f	£714	g	£591.68	h	£4408	
	i	£1.12	j	£0.46	k	£49.40			

b £756 **d** £264 2 **a** £448 **c** £13.68

e £42.84 £17.98 g £13.32 **h** £67.65

Exercise 4 – Page 12

£17160 £533 and £287 2 1

3 18 boys

4 7227 5 £9345

a £416kg **b** 208kg c 26kg 6

7 £10.37 14 **9** £306

Information Handling

Exercise 1 - Tables - Page 14

Woodland

77000000						
Creature	Tally	Number				
Wood ant	шші	11				
Woodlice	шшшш	13				
Small fly		3				
Caterpillar		2				
Slug	1111	4				
Snail		1				

Healthland						
Creature	Tally	Number				
Wood ant	11	2				
Woodlice	[]]]	4				
Small fly	ШП	7				
Caterpillar	LHI III	8				
Slug	Ш	5				
Snail	1111	4				

Tally

ШΠ

 Π

ШI

1111

ШШ

Total

8

6

2

5

Fruit

Apple

Banana

Grape

Orange

Strawberry

2 Most popular – Apple

a Grape

1

- **b** No two the same
- **c** 6 people
- d 2 people
- **a** 25

C	25		
f	Apple, banana, orange, strawbe	erry and	grape

b Size 5 3 a Size 2 c Size 5 **d** Size 1 6 e 7

> 2, 1, 3, 4, 5 g 27 h

Shoe Size Tally Total LH1 III un un 10 W1 | | |3 5

Exercise 2 - Pictographs - Page 16

- **a** 15 1 b
- 2 **a** 350 250 b
- 29 3 **a** 3 b
- 4 **b** 27 а

10

Flavour	Number of children
Blackcurrant	0000
Apple	00006
Grapefruit	0 0 0
Orange	00000
Pineapple	©

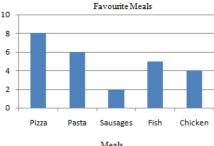
Exercise 3 – Bar Graphs – Page 20

- **a** Wednesday **b** Monday c 5 hours 1
- 2 **a** £30 £55 b **c** lan **d** 7
- 3 a Italian Special **b** 5
- c Spicy Meatball **d** 30
- **a** 30 World of Warcraft and Skyrim 4 b c Pga Golf d 190
- Ashgill 5 **a** 45 b c 135 **d** 65
- 6 a 17 18 b
- 7 a Kylie b 180m
- 8 March to April - down 30 May to June – up 10

9

Meal	Frequency
Pizza	8
Pasta	6
Sausages	2
Fish	5
Chicken	4

No. of People



10

Shoe Size	Frequency
2	7
3	10
4	6
5	3
6	1

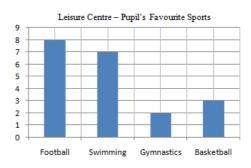
No. of children



11

Sport	Frequency
Football	8
Swimming	7
Gymnastics	2
Basketball	3

No. of People



Sport

12

No. of lottery tickets	Frequency
1	11
2	17
3	4
4	10
5	3
5	3

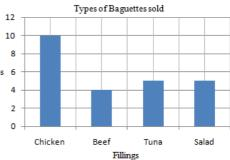
No. of People



13

Baguette Filling	Frequency
Chicken	10
Beef	4
Tuna	5
Salad	5

No. of Baguettes sold



Exercise 4 - Line Graphs - Page 25

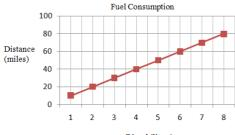
- a 20° 1
- 5° b
- **c** 20°
- **d** 11.5°

- 2 **a** May
- January b
- **c** 100 mm
- **d** 380mm

- 3 **a** August
- b May
- **c** February and March

4

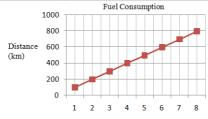
Diesel (litre)	1	2	3	4	5	6	7	8
Distance (miles)	10	20	30	40	50	60	70	80



Diesel (litres)

5

Fuel (litres)	50	100	150	200	250	300	350	400
Distance (km)	100	200	300	400	500	600	700	800



Fuel (litres)

Exercise 5 - Pie Charts - Page 30

- a 50% 1
- b 30%
- **c** Walking
- **d** Exercise

2

3

- 100 (36 + 25 + 34) = 5%

 - 100 (25 + 15) = 60% so Each 30%
- a 25% 4
- b 100 - (30 + 35 + 25) = 10% so Each 5%
- 5 a 10%
- 50% b
- c 20%

- 6 a i 25%
- ii 20%
- **b** 64%
- c 36%

- **d** i 12%
- ii 24%
- Maths Department