

Higher Mathematics

Exponentials and Logarithms

Contents

Expo	ponentials and Logarithms 1					
1	Exponentials	EF	1			
2	Logarithms	EF	3			
3	Laws of Logarithms	EF	3			
4	Exponentials and Logarithms to the Base <i>e</i>	EF	6			
5	Exponential and Logarithmic Equations	EF	7			
6	Graphing with Logarithmic Axes	EF	10			
7	Graph Transformations	EF	14			

CfE Edition

This document was produced specially for the HSN.uk.net website, and we require that any copies or derivative works attribute the work to Higher Still Notes.

For more details about the copyright on these notes, please see http://creativecommons.org/licenses/by-nc-sa/2.5/scotland/

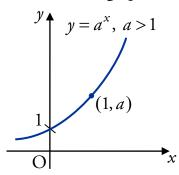
Exponentials and Logarithms

1 Exponentials

We have already met exponential functions in the notes on Functions and Graphs..

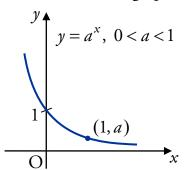
A function of the form $f(x) = a^x$, where a > 0 is a constant, is known as an **exponential function** to the base *a*.

If a > 1 then the graph looks like this:



This is sometimes called a **growth** function.

If 0 < a < 1 then the graph looks like this:



This is sometimes called a **decay** function.

Remember that the graph of an exponential function $f(x) = a^x$ always passes through (0,1) and (1,a) since:

$$f(0) = a^0 = 1$$
, $f(1) = a^1 = a$.

EXAMPLES

1. The otter population on an island increases by 16% per year. How many full years will it take the population to double?

Let u_0 be the initial population.

$$u_{1} = 1.16u_{0} \quad (116\% \text{ as a decimal})$$

$$u_{2} = 1.16u_{1} = 1.16(1.16u_{0}) = 1.16^{2}u_{0}$$

$$u_{3} = 1.16u_{2} = 1.16(1.16^{2}u_{0}) = 1.16^{3}u_{0}$$

$$\vdots$$

$$u_{n} = 1.16^{n}u_{0}.$$

For the population to double after *n* years, we require $u_n \ge 2u_0$.

We want to know the smallest n which gives $1 \cdot 16^n$ a value of 2 or more, since this will make u_n at least twice as big as u_0 .

Try values of n until this is satisfied.

If $n = 2$, $1 \cdot 16^2 = 1 \cdot 35 < 2$	On a calculator:	1 . 1 6 =	
If $n = 3$, $1 \cdot 16^3 = 1 \cdot 56 < 2$		1 · 1 6 ANS =	
If $n = 4$, $1 \cdot 16^4 = 1 \cdot 81 < 2$		=	
If $n = 5$, $1 \cdot 16^5 = 2 \cdot 10 > 2$:	

Therefore after 5 years the population will double.

2. The efficiency of a machine decreases by 5% each year. When the efficiency drops below 75%, the machine needs to be serviced.

After how many years will the machine need to be serviced?

Let u_0 be the initial efficiency.

$$u_{1} = 0.95u_{0} \quad (95\% \text{ as a decimal})$$

$$u_{2} = 0.95u_{1} = 0.95(0.95u_{0}) = 0.95^{2}u_{0}$$

$$u_{3} = 0.95u_{2} = 0.95(0.95^{2}u_{0}) = 0.95^{3}u_{0}$$

$$\vdots$$

$$u_{n} = 0.95^{n}u_{0}.$$

When the efficiency drops below $0.75u_0$ (75% of the initial value) the machine must be serviced. So the machine needs serviced after *n* years if $0.95^n \le 0.75$.

hsn.uk.net

EF

EF

Try values of n until this is satisfied:

If n = 2, $0.95^2 = 0.903 > 0.75$ If n = 3, $0.95^3 = 0.857 > 0.75$ If n = 4, $0.95^4 = 0.815 > 0.75$ If n = 5, $0.95^5 = 0.774 > 0.75$ If n = 6, $0.95^6 = 0.735 < 0.75$

Therefore after 6 years, the machine will have to be serviced.

2 Logarithms

Having previously defined what a logarithm is (see the notes on Functions and Graphs) we now look in more detail at the properties of these functions.

The relationship between logarithms and exponentials is expressed as:

 $y = \log_a x \iff x = a^y$ where a, x > 0.

Here, *y* is the power of *a* which gives *x*.

EXAMPLES

1. Write $5^3 = 125$ in logarithmic form.

 $5^3 = 125 \iff 3 = \log_5 125.$

2. Evaluate $\log_4 16$.

The power of 4 which gives 16 is 2, so $\log_4 16 = 2$.

3 Laws of Logarithms

There are three laws of logarithms which you must know.

Rule 1

 $\log_a x + \log_a y = \log_a (xy)$ where a, x, y > 0.

If two logarithmic terms with the same base number (a above) are being added together, then the terms can be combined by multiplying the arguments (x and y above).

EXAMPLE

```
1. Simplify \log_5 2 + \log_5 4.
\log_5 2 + \log_5 4
= \log_5 (2 \times 4)
= \log_5 8.
```

hsn.uk.net

Rule 2

$$\log_a x - \log_a y = \log_a \left(\frac{x}{y}\right)$$
 where $a, x, y > 0$.

If a logarithmic term is being subtracted from another logarithmic term with the same base number (a above), then the terms can be combined by dividing the arguments (x and y in this case).

Note that the argument which is being taken away (*y* above) appears on the bottom of the fraction when the two terms are combined.

EXAMPLE

2. Evaluate
$$\log_4 6 - \log_4 3$$
.
 $\log_4 6 - \log_4 3$
 $= \log_4 \left(\frac{6}{3}\right)$
 $= \log_4 2$
 $= \frac{1}{2}$ (since $4^{\frac{1}{2}} = \sqrt{4} = 2$).

Rule 3

 $\log_a x^n = n \log_a x$ where a, x > 0.

The power of the argument (n above) can come to the front of the term as a multiplier, and vice-versa.

EXAMPLE

3. Express $2\log_7 3$ in the form $\log_7 a$. $2\log_7 3$ $=\log_7 3^2$ $=\log_7 9$.

Squash, Split and Fly

You may find the following names are a simpler way to remember the laws of logarithms.

- $\log_a x + \log_a y = \log_a (xy)$ the arguments are squashed together by multiplying.
- $\log_a x \log_a y = \log_a \left(\frac{x}{y}\right)$ the arguments are split into a fraction.
- $\log_a x^n = n \log_a x$ the power of an argument can fly to the front of the log term and vice-versa.

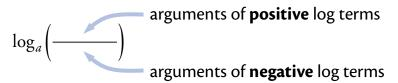
Note

When working with logarithms, you should remember:

 $\log_{a} 1 = 0 \quad \text{since } a^{0} = 1, \qquad \log_{a} a = 1 \quad \text{since } a^{1} = a.$ EXAMPLE
4. Evaluate $\log_{7} 7 + \log_{3} 3.$ $\log_{7} 7 + \log_{3} 3$ = 1 + 1 = 2.

Combining several log terms

When adding and subtracting several log terms in the form $\log_a b$, there is a simple way to combine all the terms in one step.



- Multiply the arguments of the positive log terms in the numerator.
- Multiply the arguments of the negative log terms in the denominator.

EXAMPLES

5. Evaluate $\log_{12} 10 + \log_{12} 6 - \log_{12} 5$. $\log_{12} 10 + \log_{12} 6 - \log_{12} 5$ $= \log_{12}\left(\frac{10 \times 6}{5}\right) + \log_{12} 10 + \log_{12} 6$ = $\log_{12} 12$ - $\log_{12} 5$ =1. 6. Evaluate $\log_6 4 + 2\log_6 3$. $\log_6 4 + 2\log_6 3$ $\log_{6} 4 + 2\log_{6} 3$ OR $= \log_6 4 + \log_6 3^2$ $= \log_6 2^2 + 2 \log_6 3$ $= \log_6 4 + \log_6 9$ $= 2 \log_6 2 + 2 \log_6 3$ $=\log_6(4 \times 9)$ $= 2\left(\log_6 2 + \log_6 3\right)$ $= 2(\log_6(2\times3))$ $= \log_6 36$ = 2 (since $6^2 = 36$). $= 2 \log_6 6$

hsn.uk.net

= 2 (since $\log_6 6 = 1$).

4 Exponentials and Logarithms to the Base e

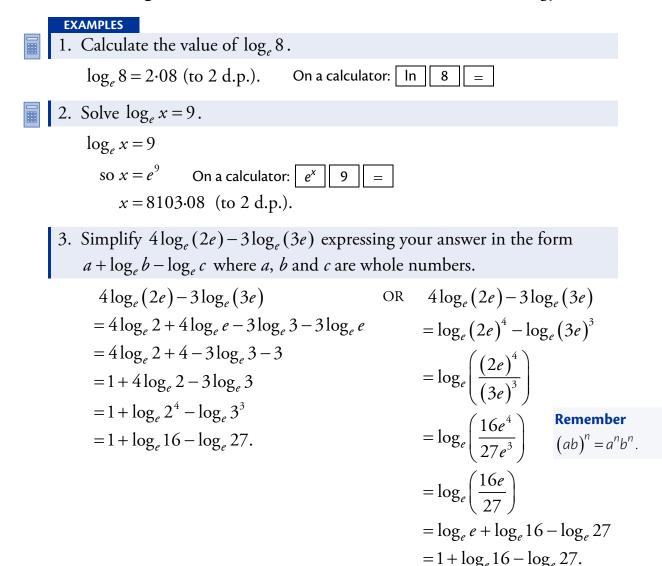
The constant e is an important number in Mathematics, and occurs frequently in models of real-life situations. Its value is roughly 2.718281828 (to 9 d.p.), and is defined as:

$$e = \left(1 + \frac{1}{n}\right)^n$$
 as $n \to \infty$.

If you try very large values of n on your calculator, you will get close to the value of e. Like π , e is an irrational number.

Throughout this section, we will use *e* in expressions of the form:

- e^x , which is called an exponential to the base e;
- $\log_e x$, which is called a logarithm to the base *e*. This is also known as the **natural logarithm** of *x*, and is often written as $\ln x$ (i.e. $\ln x \equiv \log_e x$).



EF

5 Exponential and Logarithmic Equations

Many mathematical models of real-life situations use exponentials and logarithms. It is important to become familiar with using the laws of logarithms to help solve equations.

EXAMPLES

1. Solve
$$\log_{a} 13 + \log_{a} x = \log_{a} 273$$
 for $x > 0$.
 $\log_{a} 13 + \log_{a} x = \log_{a} 273$
 $\log_{a} 13x = \log_{a} 273$
 $13x = 273$ (since $\log_{a} x = \log_{a} y \Leftrightarrow x = y$)
 $x = 21$.
2. Solve $\log_{11}(4x+3) - \log_{11}(2x-3) = 1$ for $x > \frac{3}{2}$.
 $\log_{11}(4x+3) - \log_{11}(2x-3) = 1$
 $\log_{11}\left(\frac{4x+3}{2x-3}\right) = 1$
 $\frac{4x+3}{2x-3} = 11^{1} = 11$ (since $\log_{a} x = y \Leftrightarrow x = a^{y}$)
 $4x + 3 = 11(2x-3)$
 $4x + 3 = 22x - 33$
 $18x = 36$
 $x = 2$.
3. Solve $\log_{a}(2p+1) + \log_{a}(3p-10) = \log_{a}(11p)$ for $p > 4$.
 $\log_{a}(2p+1) + \log_{a}(3p-10) = \log_{a}(11p)$
 $\log_{a}[(2p+1)(3p-10)] = \log_{a}(11p)$
 $(2p+1)(3p-10) = 11p$
 $6p^{2} - 20p + 3p - 10 - 11p = 0$
 $(3p+1)(p-5) = 0$
 $3p+1=0$ or $p-5=0$
 $p = -\frac{1}{3}$ $p = 5$.

Since we require p > 4, p = 5 is the solution.

hsn.uk.net

EF

Dealing with Constants

Sometimes it may help to write constants as logs to solve equations.

EXAMPLE 4. Solve $\log_2 7 = \log_2 x + 3$ for x > 0. Write 3 in logarithmic form: $\log_{2} 7 = \log_{2} x + 3$ OR $\log_2 7 - \log_2 x = 3$ $3 = 3 \times 1$ $\log_2\left(\frac{7}{x}\right) = 3.$ $= 3 \log_2 2$ (since $\log_2 2 = 1$) $= \log_2 2^3$ Converting from log to exponential form: $= \log_{2} 8.$ $\frac{7}{x} = 2^3$ Use this in the equation: $x = \frac{7}{2^3}$ $\log_{2} 7 = \log_{2} x + \log_{2} 8$ $=\frac{7}{8}$. $\log_2 7 = \log_2 8x$ 7 = 8x $x = \frac{7}{8}$.

Solving Equations with unknown Exponents

If an unknown value (e.g. x) is the power of a term (e.g. e^x or 10^x), and its value is to be calculated, then we must take logs on both sides of the equation to allow it to be solved.

The same solution will be reached using any base, but calculators can be used for evaluating logs to the base *e* and 10.

EXAMPLES 5. Solve $e^x = 7$.

Taking \log_e of both sides:ORTaking \log_{10} of both sides: $\log_e e^x = \log_e 7$ $\log_{10} e^x = \log_{10} 7$ $x \log_e e = \log_e 7$ $\log_{10} e^x = \log_{10} 7$ $x = \log_e 7$ $x \log_{10} e = \log_{10} 7$ x = 1.946 (to 3 d.p.). $x = \frac{\log_{10} 7}{\log_{10} e}$ x = 1.946 (to 3 d.p.).x = 1.946 (to 3 d.p.).

6. Solve $5^{3x+1} = 40$. $\log_e 5^{3x+1} = \log_e 40$ $(3x+1)\log_e 5 = \log_e 40$ $3x+1 = \frac{\log_e 40}{\log_e 5}$ $3x+1 = 2\cdot2920$ $3x = 1\cdot2920$

Exponential Growth and Decay

Recall from Section 1 that exponential functions are sometimes known as growth or decay functions. These often occur in models of real-life situations.

For instance, radioactive decay can be modelled using an exponential function. An important measurement is the **half-life** of a radioactive substance, which is the time taken for the mass of the radioactive substance to halve.

EXAMPLE

- 7. The mass *G* grams of a radioactive sample after time *t* years is given by the formula $G = 100e^{-3t}$.
 - (a) What is the initial mass of radioactive substance in the sample?
 - (b) Find the half-life of the radioactive substance.

x = 0.431 (to 3 d.p.).

(a) The initial mass was present when t = 0:

 $G = 100e^{-3 \times 0}$ = 100 e^{0} = 100.

So the initial mass was 100 grams.

(b) The half-life is the time *t* at which G = 50, so

 $100e^{-3t} = 50$ $e^{-3t} = \frac{1}{2}$ $-3t = \log_e\left(\frac{1}{2}\right) \quad \text{(converting to log form)}$ t = 0.231 (to 3 d.p.).

So the half-life is 0.231 years, roughly $0.231 \times 356 = 84.315$ days.

- 8. The world population, in billions, *t* years after 1950 is given by $P = 2.54e^{0.0178t}$.
 - (a) What was the world population in 1950?
 - (b) Find, to the nearest year, the time taken for the world population to double.
 - (a) For 1950, t = 0:

$$P = 2.54e^{0.0178 \times 0}$$

= 2.54e⁰
= 2.54.

So the world population in 1950 was 2.54 billion.

(b) For the population to double:

$$2 \cdot 54e^{0.0178t} = 2 \times 2 \cdot 54$$

$$e^{0.0178t} = 2$$

$$0.0178t = \log_e 2 \quad \text{(converting to log form)}$$

$$t = 38 \cdot 94 \text{ (to 2 d.p.)}.$$

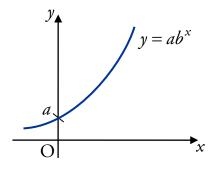
So the population doubled after 39 years (to the nearest year).

6 Graphing with Logarithmic Axes

It is common in applications to find an exponential relationship between variables; for instance, the relationship between the world population and time in the example above. Given some data (e.g. from an experiment) we would like to find an explicit equation for the relationship.

Relationships of the form $y = ab^x$

Suppose we have an exponential graph $y = ab^x$, where a, b > 0.

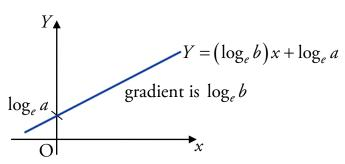


EF

Taking logarithms we find that

$$\log_e y = \log_e (ab^x)$$
$$= \log_e a + \log_e b^x$$
$$= \log_e a + x \log_e b.$$

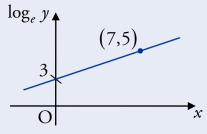
We can scale the *y*-axis so that $Y = \log_e y$; the *Y*-axis is called a **logarithmic axis**. Now our relationship is of the form $Y = (\log_e b)x + \log_e a$, which is a straight line in the (x, Y)-plane.



Since this is just a straight line, we can use known points to find the gradient $\log_e b$ and the *Y*-axis intercept $\log_e a$. From these we can easily find the values of *a* and *b*, and hence specify the equation $y = ab^x$.

EXAMPLES

1. The relationship between two variables, x and y, is of the form $y = ab^x$, where a and b are constants. An experiment to test this relationship produced the data shown in the graph, where $\log_e y$ is plotted against x.



Find the values of *a* and *b*.

We ned to obtain a straight line equation:

$$y = ab^{x}$$

$$\log_{e} y = \log_{e} ab^{x} \quad \text{(taking logs of both sides)}$$

$$\log_{e} y = \log_{e} a + \log_{e} b^{x}$$

$$\log_{e} y = \log_{e} a + x \log_{e} b$$

$$Y = (\log_{e} b)x + \log_{e} a.$$

From the graph, the *Y*-axis intercept is $\log_e a = 3$; so $a = e^3$.

Using the gradient formula:

$$\log_e b = \frac{5-3}{7-0}$$
$$= \frac{2}{7}$$
$$b = e^{\frac{2}{7}}.$$

2. The results from an experiment were noted as follows:

The relationship between these data can be written in the form $y = ab^x$. Find the values of a and b, and state the formula for y in terms of x.

We need to obtain a straight line equation:

$$y = ab^{x}$$

$$\log_{e} y = \log_{e} ab^{x} \quad \text{(taking logs of both sides)}$$

$$\log_{e} y = \log_{e} a + \log_{e} b^{x}$$

$$\log_{e} y = \log_{e} a + x \log_{e} b$$

$$\log_{e} y = (\log_{e} b)x + \log_{e} a.$$

We can find the gradient $\log_e b$ (and hence b), using two points on the line: using (1.30, 2.04) and (2.80, 3.14),

$$\log_e b = \frac{3 \cdot 14 - 2 \cdot 04}{2 \cdot 80 - 1 \cdot 30} = 0.73$$
 (to 2 d.p.).

So $b = e^{0.73} = 2.08$ (to 2 d.p.).

Note that $\log_e y = 0.73x + \log_e a$. We can work out $\log_e a$ (and hence *a*) by substituting a point into this equation: using (1.30, 2.04),

 $2.04 = 0.73 \times 1.30 + \log_{e} a$ $\log_{e} a = 2.04 - 0.73 \times 1.30$ =1.09 (to 2 d.p.) $a = e^{1.09}$ = 2.97 (to 2 d.p.).

Therefore $y = 2.97 \times 2.08^{x}$.

Note

Depending on the points used, slightly different values for a and *b* may be obtained.

bhsn.uk.net

Equations in the form $y = ax^b$

Another common relationship is $y = ax^b$, where a > 0. In this case, the relationship can be represented by a straight line if we change *both* axes to logarithmic ones.

EXAMPLE

3. The results from an experiment were noted as follows:

$\log_{10} x$	1.70	2.29	2.70	2.85
$\log_{10} y$	1.33	1.67	1.92	2.01

The relationship between these data can be written in the form $y = ax^{b}$. Find the values of *a* and *b*, and state the formula for *y* in terms of *x*.

We need to obtain a straight line equation:

$$y = ax^{b}$$

$$\log_{10} y = \log_{10} ax^{b} \quad \text{(taking logs of both sides)}$$

$$\log_{10} y = \log_{10} a + \log_{10} x^{b}$$

$$\log_{10} y = \log_{10} a + b \log_{10} x$$

$$Y = bX + \log_{10} a.$$

We can find the gradient b, using two points on the line: using (1.70, 1.33) and (2.85, 2.01),

$$b = \frac{2 \cdot 01 - 1 \cdot 33}{2 \cdot 85 - 1 \cdot 70} = 0.59$$
 (to 2 d.p.)

So $\log_{10} y = 0.59 \log_{10} x + \log_{10} a$.

Now we can work out *a* by substituting a point into this equation: using (1.70, 1.33),

$$1.33 = 0.59 \times 1.70 + \log_{10} a$$
$$\log_{10} a = 1.33 - 0.59 \times 1.70$$
$$= 0.33$$
$$a = 10^{0.33}$$
$$= 2.14 \text{ (to 2 d.p.).}$$

Therefore $y = 2.14x^{0.59}$.

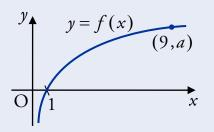
hsn.uk.net

7 Graph Transformations

Graph transformations were covered in the notes on Functions and Graphs, but we can now look in more detail at applying transformations to graphs of exponential and logarithmic functions.

EXAMPLES

1. Shown below is the graph of y = f(x) where $f(x) = \log_3 x$.



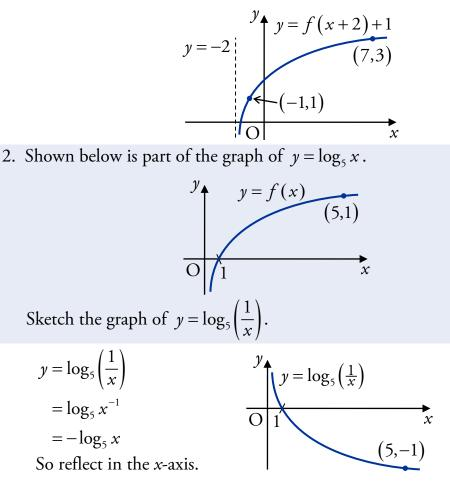
(a) State the value of *a*.

(b) Sketch the graph of
$$y = f(x+2)+1$$
.

(a) $a = \log_3 9$

= 2 (since $3^2 = 9$).

(b)The graph shifts two units to the left, and one unit upwards:



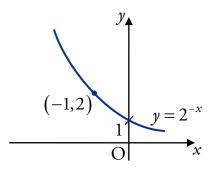
3. The diagram shows the graph of $y = 2^x$. y y y (1,2) y y y (1,2) y y y y (1,2) y y y y (1,2) y y (1,2) y (1,2)(1,2)

On separate diagrams, sketch the graphs of:

(a) $y = 2^{-x}$;

(b)
$$y = 2^{2-x}$$

(a) Reflect in the *y*-axis:



(b)
$$y = 2^{2-x}$$

= $2^2 2^{-x}$

 $=4\times2^{-x}$.

So scale the graph from (a) by 4 in the *y*-direction:

